2900 MacArthur Blvd. Northbrook, IL. USA 60062 www.serfilco.com (800) 323 - 5431

BULLETIN P-520 JAN 2013



EFFICIENCY, RELIABILITY AND PERFORMANCE

WASTES / ACIDS CHEMICALS / PLATING PHOTOGRAPHIC ETCHING

- Flows to 200 GPM or 160 ft. TDH @ 60 Hz (700 LPM or 41 m @ 50 Hz)
- Non-metallic solution contact
 Glass reinforced polypropylene or
 carbon reinforced PVDF
 (See a chemical resistance chart)
- High operating efficiency up to 63%
- Extended dry run capability
- Powerful rare earth magnets
 Provide sure coupling to 1.8 S.G.
- Choice of connections NPT or BSP threads, flanges or unions
- Accepts standard motors NEMA or IEC metric

These pumps utilize powerful rare earth, neodymium, magnets which allow them to operate at full flow with a full size impeller while handling liquids over 1.8 specific gravity. Additionally the Series 'FE3' is capable of running dry without damage when equipped with the standard carbon bushing and under optimum operating conditions. This helps protect the pump from operator errors and system upsets.

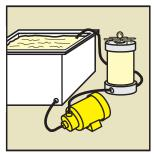
Their innovative and highly efficient design, and low energy consumption make these pumps one of the most versatile and economical centrifugal pumps on the market.

Series 'FE3' magnetic coupled pumps are seal-less and "leak-proof", providing total solution containment. They are available in a choice of two different corrosion resistant materials for a wide range of chemical and temperature compatibility and are ideal for handling even the most difficult applications.

The Series 'FE3' magnetic coupled pumps offer extremely high operating efficiencies for their size; up to 63%. This technological advancement results in smaller motor horsepower and means lower energy consumption and operating costs over the long life cycle of the pump.



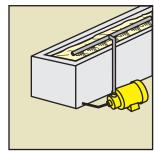
WASTE TREATMENT



FILTRATION



MIXING and TRANSFER PUMPING



RECIRCULATION

SERIES 'FE3' | MAGNETIC COUPLED PUMPS

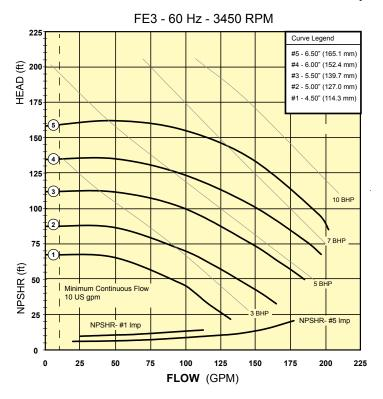


2900 MacArthur Blvd. Northbrook, IL. USA 60062 www.serfilco.com (800) 323 - 5431

Standard models are constructed of glass-fiber reinforced polypropylene or carbon-fiber reinforced PVDF for suction casing, magnet liner and impeller. Impeller magnets are encapsulated in unfilled polypropylene or unfilled PVDF. The front and rear thrust rings and shaft are high purity,

fluoride resistant alumina ceramic. The impeller thrust ring is molybdenum disulfide filled PTFE. Standard bushing is carbon and the casing 'O' ring is viton. Maximum pump pressure; 90 PSI (6.2 bar).

Motors are continuous-duty and have a 1.5 service factor.



FE3 - 50 Hz - 2950 RPM 50 Curve Legend #6 - 7.00" (177.8 mm) #5 - 6.50" (165.1 mm) HEAD (m) #4 - 6.00" (152.4 mm) #3 - 5.50" (139.7 mm) #2 - 5.00" (127.0 mm) 35 30 25 20 15 NPSHR (m) NPSHR- #2 Imp 5 NPSHR- #6 Imp 100 200 400 500 600 700

FLOW (LPM)



SERIES 'FE3' | MAGNETIC COUPLED PUMPS

2900 MacArthur Blvd. Northbrook, IL. USA 60062 www.serfilco.com (800) 323 - 5431

For standard 60HZ pump-motor combination, select model from TABLE I For custom pump-motor combination, select from components in TABLE II

TABLE I

Select pump-motor model or flow curve number providing the desired performance

FLOW CURVE	POLYPROPYLENE PL	JMP / MOTOR	PVDF PUMP / N	* Motor HP shown	
	MODEL NUMBER	PRICE CODE NUMBER	MODEL NUMBER	PRICE CODE NUMBER	will handle full flow to a S.G. of:
1	FE3MPVGC 1A-D3.0	51-1511-A	FE3MKVGC 1A-D3.0	51-1611-A	1.16
2	FE3MPVGC 2A-D5.0	51-1521-B	FE3MKVGC 2A-D5.0	51-1621-B	1.32
3	FE3MPVGC 3B-D7.5	51-1532-C	FE3MKVGC 3B-D7.5	51-1632-C	1.53
4	FE3MPVGC 4B-D10.0	51-1542-D	FE3MKVGC 4B-D10.0	51-1642-D	1.45
5	FE3MPVGC 5B-D15.0	51-1552-E	FE3MKVGC 5B-D15.0	51-1652-E	1.53

^{*} For higher specific gravity or reduced flow, refer to HP required. Then refer to Table II and construct Model and Price Code Number accordingly

TABLE II

To determine pump-motor for a specific flow, TDH, and/or specific gravity, select flow/pressure point on performance curve (solid line). Required HP is determined by moving vertically to corresponding HP

curve (dotted line) and then horizontally to HP scale. Multiply indicated HP by specific gravity of fluid to be pumped. Select pump materials and construct Model and Price Code.

EXAMPLE: PUMP + IMPELLER + FRAME + MOTOR = PRICE CODE NO. FE3MPVGC + 3 + B + -D5.0 = 51-1532-B

PUMP¹

MODEL NUMBER	PCN
FE3 MPVGC Polypropylene	51-15
FE3 MKVGC PVDF	51-16

IMPELLER

	FLOW	ADD TO			
	CURVE	MODEL	PCN		
	1	1	1		
00117	2	2	2		
60 HZ	3	3	3		
	4	4	4		
	5	5	5		
	2	2	2		
50 HZ	3	3	3		
	4	4	4		
	5	5	5		
	6	6	6		

- For pump only eliminate motor suffix from price code number.
- ² Three phase 208-230-460V/3/60 or 220-380V/3/50

FRAME SIZE

MOTOR²

		FRAME) TO	THREE PHASE		
	HP/KW	SIZE	MODEL	PCN	MODEL	PCN	
	3.0	182/4 TC	Α	1	-D3.0	Α	
	5.0	182/4 TC	Α	1	-D5.0	В	
60 HZ	7.5	213/15 TC	В	2	-D7.5	С	
	10.0	213/15 TC	С	2	-D10.0	D	
	15.0	213/15 TC	С	2	-D15.0	E	

	2.0/1.5	90-B14	С	3	-DM1.5	F
	3.0/2.2	90-B14	С	3	-DM2.2	G
50 Hz	4.0/3.0	100-B14	D	4	-DM3.2	Н
50 HZ	5.5/4.0	112-B14	E	5	-DM4.2	J
	7.5/5.5	132-B5	F	6	-DM5.5	K
	10.0/7.5	132-B5	F	6	-DM7.5	L



SERIES 'FE3' | MAGNETIC COUPLED PUMPS

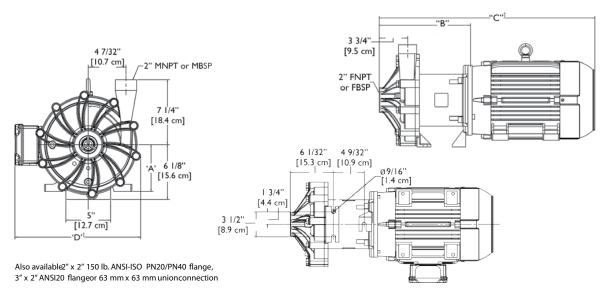
2900 MacArthur Blvd. Northbrook, IL. USA 60062 www.serfilco.com (800) 323 - 5431

OPTIONAL, use Price Code Number

DESCRIPTION	ADD OR CHANGE MODEL	ADD TO PCN
O-RING: (Change V in Model)		
EPDM	-L	-1
Simriz	-Z	-3
Kalrez	-K	-4
Bushing: (Change C in Model)		
Teflon	-T	-T

DESCRIPTION	ADD OR CHANGE MODEL	ADD TO PCN
CONNECTIONS:		
BSP threads	-B	-В
Union	-U	-U
Flange	-F	-F
SPECIALS:		
SiC (bushing, thrust ring, shaft	-S	-S
Hastelloy shaft	-H	-H
Titanium hardware	-M	-M
Non-Sparking ring	-N	-N
EXP MOTOR		
Also requires	-X-N	-XN
Non-Sparking ring		

DIMENSIONS



Motor Frame	Α	В	c [†] 	D [†]	Weight - lbs	.[kg] PVDF
NEMA 184 T C	4-1/2" [11.4 cm]	11-13/32"[29.0 cm]	26-7/16"[67.2 cm]	12-15/32"[31.7 cm]	40 [18.1]	44 [20.0]
NEMA 213/215 T C	5-1/4" [13.3 cm]	12" [30.5 cm]	28-5/16" [71.9 cm]	14-1/32" [35.7 cm]	45 [20.4]	49 [22.2]
IEC 90 w/B14 or B5	3-17/32" [9.0 cm]	12-5/16"[31.2 cm]	23-5/16"[59.2 cm]	11-11/16"[29.7 cm]	48 [21.8]	52 [23.6]
IEC 100 w/B14 or B5	3-15/16" [10.0 cm]	12-5/16"[31.2 cm]	24-23/32" [62.8 cm]	12-1/8" [30.8 cm]	48 [21.8]	52 [23.6]
IEC 112 w/B14 or B5	4-13/32" [11.2 cm]	12-5/16"[31.2 cm]	25-15/32" [64.7 cm]	12-1/8" [30.8 cm]	48 [21.8]	52 [23.6]
IEC 132 w/B14 or B5	5-3/16" [13.0 cm]	12-3/8" [31.4 cm]	28-15/32"[72.3 cm]	14-3/16" [36.0 cm]	51 [23.1]	55 [24.9]

Note: Contact factory for dimensions on flanged or union models. Dimensions and weights are for reference only.

†Varies with motor manufacturer

F.O.B. Northbrook, Illinois

Specifications subject to change without notice.

Viton is a registered trademark of **DuPont Dow Elastomers**